

KB78xx-1000 Series

Data Sheet

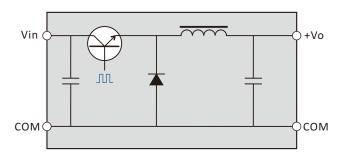
Features

- ◆ Operating temperature: -40 to +85°C
- ♦ Wide input voltage range: 4.75-32Vdc
- ♦ 3.3V/5V/9V/12V/15V output
- ♦ Efficiency up to 97%
- ♦ 100% burn-in
- ♦ No external heat sink
- ♦ Short circuit protection, thermal shutdown
- ♦ UL94V-0 package
- ♦ RoHS compliance
- ♦ Pin-out compatible with LM78XX linear
- ♦ Low ripple and noise

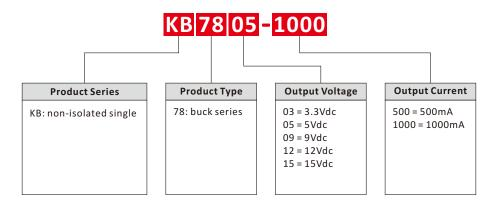
General Description

The K78xx-1000 series high efficiency switching regulators are ideally suited to replace 78xx linear regulators and are pin compatible. The efficiency of up to 97% means that very little energy is wasted as heat so there is no need for any heat sinks with their additional space and mounting costs.

Functional Diagram



Selection Guide



- The copyright and authority for the interpretation of the products are reserved by Delus Corporation
- All specifications are subject to change without notice

KB78xx-1000 Series

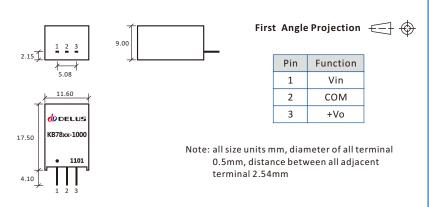


1000mA, wide input, non-isolated & regulated single output dc-dc converter

Output Specifications						
Item Test Conditions		Min	Тур	Max	Units	
Output Current	Ta=-40-+71°C			1000	mA	
Line Regulation	100% load, input low to high			±0.4		
Load Regulation	Nominal, 10%-100% load			±0.6	%	
Output Voltage Accuracy	Nominal, 100% load			±3		
Temperature Drift	Nominal, 100% load			0.03	%/°C	
Ripple & Noise	tipple & Noise DC-20MHz bandwidth		20	50	mVp-p	
Switching Frequency Nominal, 100% load		280	330	450	KHz	
Short Circuit Protection		Contin	uous, Automatic Recovery			
Thermal Shutdown	Internal IC junction		150		°C	
Quiescent Current			5	8	mA	

Common Specification							
Item	Test Conditions		Тур	Max	Units		
Operating Temperature	Ta>71°C Derating	-45		+85			
Maximum Case Temp.				80	°C		
Storage Temperature		-50		+130	C		
Lead Temperature	1.5mm from case for 10 seconds			+300			
Storage Humidity				95	%		
Weight			3.7		g		
Case Material		Black Plastic (UL94V-0)					

Product Program								
	- 1	nput	Output		Efficiency(%)		Ripple	Certificate
Model	Voltage(Vdc)		Voltage Current	Vin	Vin			
	Nominal	Range	(Vdc)	(mA)	(min)	(max)	(6 6)	
KB7803-1000	24	4.75 ∼28	3.3	1000	90	83		
KB7805-1000	24	6.5~32	5	1000	93	88		
KB7809-1000	24	12~32	9	1000	95	95		
KB7812-1000	24	16∼32	12	1000	96	94		
Kb7815-1000	24	20~32	15	1000	97	94		

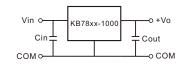


Application Note

1. Output filter

KB78xx-1000 series of products without any external filter components in the case that can be stable and reliable work. Fully loaded, full range of products, the maximum input ripple does not exceed 500mVp-p, the maximum output ripple of not more than 50mVp-p (typical values 10mVp-p), the normal use without an external filter capacitor.

If you want to further reduce the ripple please connect a external filter circuit at the inputs and outputs (see figure) . Recommended values 10-100uF with input capacitor, and recommended values with output capacitor please see the following table.



Cin	Cout		Lin, Lout
	3.3V	22uF	
10∼100uF	5V	22uF	Not required,
	9V	10uF	Recommended values
	12V	10uF	4.7∼100uH
	15V	10uF	

2. Input polarity protection

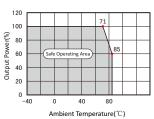
The series product no positive & negative reverse polarity protection, solution is the input series in a diode.

3. This product cannot be used in parallel, can not hot-swappable.

4. On derating

When the environmental temperature exceeds 71°C the module must be derating use, please refer to derating curve.

Temperature Derating Curve



[•] The copyright and authority for the interpretation of the products are reserved by Delus Corporation

File Release Notes





No.	Version	Data	Description
1	V0	2011/11/01	First release
2			
3			
4			
5			

 $1. \ All \ data \ in \ addition \ to \ particular \ things, \ are \ Ta=25^\circ C, \ humidity < 75\%, \ nominal \ input \ voltage \ and \ output \ measured \ at \ rated \ load; \ load \ rated \ load \ rated \ load \ rated \ load; \ load \ rated \ load \ l$ Non-standard models with some of the following indicators may be different from the specific circumstances of the Secretary to direct contact with me;
In the use of this manual, if some of them do not quite understand terms please refer to our << DC / DC Converter Application Guide>>;

4. The Company focused on technological improvements, product specifications and parameter updates without notice, to pay attention to the latest information on website: www.delus.cn and parameter updates without notice, to pay attention to the latest information on website: www.delus.cn and parameter updates without notice, to pay attention to the latest information on website: www.delus.cn and parameter updates without notice, to pay attention to the latest information on website: www.delus.cn and parameter updates without notice, to pay attention to the latest information on website: www.delus.cn and parameter updates without notice, to pay attention to the latest information on website: www.delus.cn and parameter updates without notice, to pay attention to the latest information on website: www.delus.cn and parameter updates without notice, to pay attention to the latest information on website: www.delus.cn and parameter updates without notice, to pay attention to the latest information of the latest informatio

 $All\ Delus\ Corporation's\ products\ are\ manufactured,\ assembled\ and\ tested\ utilizing\ ISO9001\ quality\ systems.$ For information regarding Delus Corporation and its products please see www.delus.cn