# MORNSUN®

# PWA MD-6W & PWB MD-6W Series 6W, 4:1 WIDE INPUT, ISOLATED & REGULATED SINGLE/DUAL OUTPUT DC/DC CONVERTER DIP PACKAGE

**PRODUCT PROGRAM** 

Model

PWA2405MD-6W

PWA 2412MD-6W

PWA 2415MD-6W

PWB2403MD-6W

PWB2405MD-6W

PWB2412MD-6W

PWB2415MD-6W

PWB2424MD-6W

PWA4805MD-6W

PWA4812MD-6W

Input

Voltage (VDC)

Range

9-36

Max.\*

40

Nominal

24



Voltage

(VDC)

±5

±12

±15

33

5

12

15

24

±5

±12



Efficiency

(%, Typ.)

77

82

84

78

മറ

82

84

82

80

82

#### Patent Protection RoHS

Output

Max.

±600

±250

±200

1500

1200

500

400

250

±600

±250

Current (mA)

Min.

±60

±25

±20

150

120

50

40

25

±60

±25

#### **FEATURES**

- High efficiency up to 84%
- Operating temperature: -40°C to +85°C
- 1500VDC isolation
- Metal shielding package
- No heat sink required
- Internal SMD construction
- Industry standard pinout
- MTBF>1,000,000 hours
- •Short circuit protection
- RoHS Compliance

#### **APPLICATIONS**

The PWA MD-6W & PWB MD-6W series are specially designed for applications where a wide range input voltage power supplies are isolated from the input power supply in a distributed power supply system on a circuit board.

These products apply to:

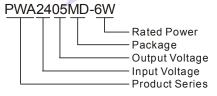
- 1) Where the voltage of the input power supply is wide range (voltage range≤ 4:1);
- 2) Where isolation is necessary between input and output (Isolation Voltage≤1500VDC);
- 3) Where the regulation of the output voltage and the output ripple noise are demanded.

#### PWA4815MD-6W ±15 ±200 ±20 84 PWA4824MD-6W ±24 ±125 ±13 84 PWB4803MD-6W 18-72 80 3.3 1500 150 77 PWB4805MD-6W 5 1200 120 80 PWB4812MD-6W 12 500 50 82 PWB4815MD-6W 15 400 40 84 25 PWB4824MD-6W 24 250 84 \*Input voltage can't exceed this value, or will cause the permanent damage.

ISOLATION SPECIFICATIONS					
Item	Test Conditions Min. Typ.		Max.	Units	
Isolation voltage	Tested for 1 minute and 1 mA max	nd 1 mA max 1500			VDC
Isolation resistance	Test at 500VDC	1000			МΩ
Isolation Capacitance	Input-output, 100KHz/0.1V		1000		pF

COMMON SPECIFICATIONS					
Item	Test Conditions	Min.	Тур.	Max.	Units
Storage humidity				95	%
Operating temperature		-40		85	
Storage temperature		-55		125	°C
Temp. rise at full load			40		
Lead temperature	1.5mm from case for 10 seconds			300	
Cooling		Free air convection			
Short circuit protection		Continuous, automatic recovery			
Case material		Aluminum Alloy			
MTBF		1000			K hours
Weight			13		g

# MODEL SELECTION



### MORNSUN Science & Technology Co.,Ltd.

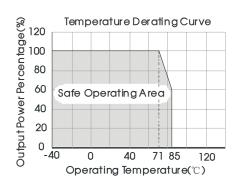
Address: No. 5, Kehui St. 1, Kehui development center, Science Ave., Guangzhou Science City, Luogang district, Guangzhou, P.R. China.

Tel: 86-20-38601850 Fax:86-20-38601272 E-mail: info@mornsun.cn Http://www.mornsun-power.com

OUTPUT SPECIFICATIONS					
Item	Test Conditions	Min.	Тур.	Max.	Units
Output power	See above products program 0.6			6	W
Positive voltage accuracy	Refer to recommended circuit		±1 ±3		
Negative voltage accuracy	Refer to recommended circuit		±3	±5	%
Load regulation	From 10% to 100% load		±0.5	±2*	70
Line regulation(at full load)	Input voltage from low to high		±0.2	±0.5	
Temperature Drift(Vout)	ut) Refer to recommended circuit		±0.02		%/°C
Ripple& Noise**	Noise** 20MHz Bandwidth		50	100	mVp-p
Switching frequency 100% load, input voltage range			300		KHz

<sup>\*</sup>Dual output models unbalanced load: ±5%

### **TYPICAL CHARECTERISTICS**



#### **APPLICATION NOTE**

#### 1) Requirement On Output Load

In order to ensure the product operate efficiently and reliably, in addition to a max load (namely full load), a minimum load is specified for this kind of DC/DC converter. Make sure the specified range of input voltage is not exceeded, the minimum output load **no less than 10% load.** If the actual load is less than the specified minimum load, the output ripple may increase sharply while its efficiency and reliability will reduce greatly. If the actual output power is very small, please add an appropriate resistor as extra loading, or contact our company for other lower output power products.

#### 2) Recommended Circuit

All the PWA\_MD-6W & PWB\_MD-6W series have been tested according to the following recommended testing circuit before leaving factory (See Figure 1).

If you want to further decrease the input/output ripple, you can increase capacitance properly or choose capacitors with low ESR. However, the capacitance of the output filter capacitor must be proper. If the capacitance is too big, a startup problem might arise. For every channel of output, provided the safe and reliable operation is ensured, the greatest capacitance of its filter capacitor sees (Table 1).

General: Cin: 24V&48V  $10\mu F\sim47\mu F$ 

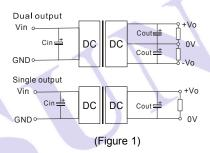
Cout: 10µF/100mA

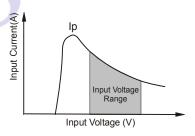
# 3) Input Current

When it is used in unregulated power supply, be sure that the fluctuating range of the power supply and the rippled voltage do not exceed the module standard. Input current of power supply should afford the startup current of this kind of DC/DC module (See figure 2), General:  $Ip \le 1.6*$ lin-max

#### 4) No parallel connection or plug and play

# **RECOMMENDE D CIRCUIT**





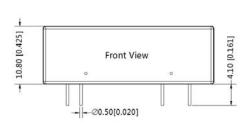
(Figure 2)

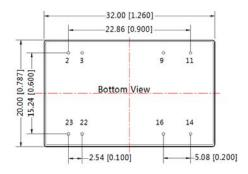
#### Output External Capacitor Table (Table 1)

Single Vo (VDC)			
3.3	220	0 ±5	680
5	100	0 ±12	330
12	470	) ±15	220
15	330	) ±24	100
24	220	) -	-


<sup>\*\*</sup> Ripple and noise tested with "parallel cable" method. See detailed operation instructions at DC-DC application notes.

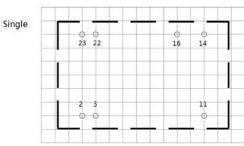
# **OUTLINE DIMENSIONS & FOOTPRINT DETAILS**





Note: Unit:mm[inch] Pin diameter tolerances :±0.10[±0.004] General tolerances:±0.50[±0.020]





Pin-Out Single Pin Dual 2,3 GND GND No Pin 0٧ 9 11 NC -Vo 14 +Vo +Vo 16 ov OV 22.23 Vin Vin

Note:Grid 2.54\*2.54mm

NC: No Connection

## Note:

- 1. The load shouldn't be less than 10%, otherwise ripple will increase dramatically.
- 2. Operation under 10% load will not damage the converter; However, they may not meet all specification listed.
- 3. All specifications measured at Ta=25°C, humidity<75%, nominal input voltage and rated output load unless otherwise specified.
- 4. In this datasheet, all the test methods of indications are based on corporate standards.
- 5. Only typical models listed, other models may be different, please contact our technical person for more details.