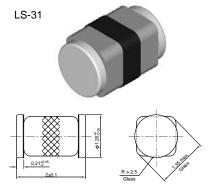
Silicon Bidirectional Trigger Diodes

These diacs are intended for use in thyristor phase control, circuits for lamp-dimming, universal-motor speed controls, and heat controls.



Glass Case Micro MELF Dimensions in mm

Absolute Maximum Ratings (T_a = 25 °C)

Parameter	Symbol	Value	Unit
Power Dissipation (T _a = 65 °C)	P _{tot}	150	mW
Repetitive Peak On-state Current (tp = 20 μs, f = 100 Hz)	I _{TRM}	2	А
Operating Junction and Storage Temperature Range	T_{j},T_{stg}	- 40 to + 125	°C

Characteristics at T_a = 25 °C

Parameter		Symbol	Min.	Max.	Unit
Breakover Voltage at C = 22 nF, see diagram 1	MCLDB3	· V _{BO}	28	36	V
	MCLDB4		35	45	
Breakover Voltage Symmetry at C = 22 nF, see diagram 1		[+V _{BO} - -V _{BO}]	-	3	V
Dynamic Breakover Voltage at $\Delta I = [I_{BO} \text{ to } I_F = 10 \text{ mA}]$		ΔV ±	5	-	V
Output Voltage See diagram 2		Vo	5	-	V
Breakover Current at C = 22 nF		I _{BO}	-	50	μΑ
Leakage Current at $V_B = 0.5 V_{BO}$ max		l _B	-	10	μΑ
Rise Time See diagram 3		t _r	-	2	μs













Diagram 1: Current-voltage characteristics

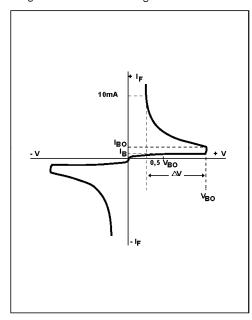


Diagram 2: Test circuit for output voltage

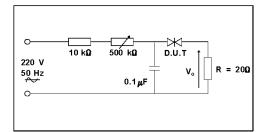


Diagram 3: Test circuit see diagram 2. Adjust R for Ip=0.5A

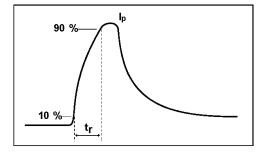


Fig. 1: Power dissipation versus ambient temperature (maximum values)

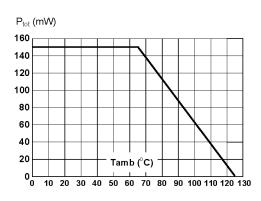


Fig. 2: Relative variation of V_{BO} versus junction temperature (typical values)

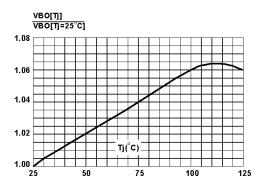
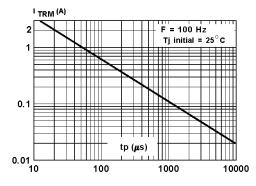


Fig. 3: Peak pulse current versus pulse duration (maximum values)





SEMTECH ELECTRONICS LTD.

(Subsidiary of Sino-Tech International Holdings Limited, a company listed on the Hong Kong Stock Exchange, Stock Code: 724)









